

# Map of the book



	Topic	Main language	Letters
Unit 1	Saying hello	Hello.	
Unit 2	Simple classroom language	Come here. Listen. Look.	
Unit 3 and Revision 1	Simple instructions	Sit down. Stand up.	
Unit 4	Saying thank you	Thank you.	a – apple
Unit 5	Asking about objects	What's this?	b – bag
Unit 6 and Revision 2	Saying hello and goodbye	Hello. Goodbye. No.	c — cat
Unit 7	Introducing yourself	I'm	d – duck
Unit 8	Counting (1)	one, two, three	e – egg
Unit 9 and Revision 3	Counting (2)	four, five	f – fig

# Map of the book



	Topic	Main language	Letters
Unit 10	Asking and answering	What's this? It's a	g – girl h – hen
Unit 11	Saying thank you	Thank you.	i – ice cream j – juice
Unit 12 and Revision 4	Agreeing with someone	Yes.	k – kite l – lion m – mouse
Unit 13	Using plurals with numbers	one, two, three, four, five	n – nut o – orange
Unit 14	Talking about colours	red, green, yellow, blue	p – pen q – queen
Unit 15 and Revision 5	Congratulating someone	Well done!	r – rabbit s – sock t – tiger
Unit 16	Counting (3)	six, seven	u – umbrella v – vase
Unit 17	Counting (4)	eight, nine, ten	w – window x – box
Unit 18 and Revision 6	Saying goodbye	Goodbye.	y – yogurt z – zebra


## Unit | Lesson |

# ((ES)

#### **Look and listen**



















## Unit | Lesson 3

# Listen and sing








# Unit 2 Lesson I


## Look and listen
















# Unit 2 Lesson 2



# Play



Come here.



Listen.



Look.



## Unit 2 Lesson 3

## Listen and say



Look, listen, Look, listen, Look, listen and say hello. Hello Naza, hello Azad, hello Foxy.



# Unit 3 Lesson I

#### **Look and listen**



















# Unit 3 Lesson 2







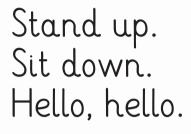
Sit down.



Stand up.

## Unit 3 Lesson 3

# Listen, play and sing



Stand up. Sit down. Hello!

Stand up. Sit down. Hello, hello.

Stand up. Sit down. Hello!

12



# **Revision I**



# Listen and say






















# Unit 4 Lesson I


#### **Look and listen**




















## Unit 4 Lesson 2



#### **Look and point**







## Play and say








# Unit 5 Lesson I



#### **Look and listen**
















# Unit 5 Lesson 2



#### Look and point





bag

## Play and say







# Unit 6 Lesson I

## **Look and listen**














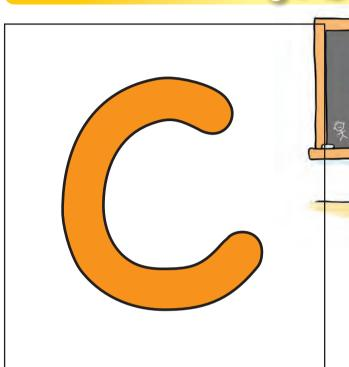





# Unit 6 Lesson 2



#### **Look and point**






cat

## Play and say





## Unit 6 Lesson 3



## Listen and sing



Hello, goodbye.

Hello, goodbye.

Hello, hello, goodbye.



# **Revision 2**

## Listen, point and say






## Unit 7 Lesson I



#### **Look and listen**




















## Unit 7 Lesson 2



#### **Look and point**








## Unit 7 Lesson 3

## Listen, say and play

Listen, listen. Quack, quack, quack. I'm a duck.

Listen, listen. Miaow, miaow, miaow. I'm a cat.



# Unit 8 Lesson I

## Look and listen




















## Unit 8 Lesson 2



#### **Look and point**







## Play and say





## Unit 8 Lesson 3



## Listen and sing



One, two, three, Come to me. One, two, three, One, two, three.

One, two, three, Come to me. One ... two ... three!



## Unit 9 Lesson I


#### **Look and listen**





















# Unit 9 Lesson 2



## Look and point



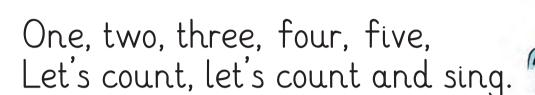





## Unit 9 Lesson 3



# Listen and sing



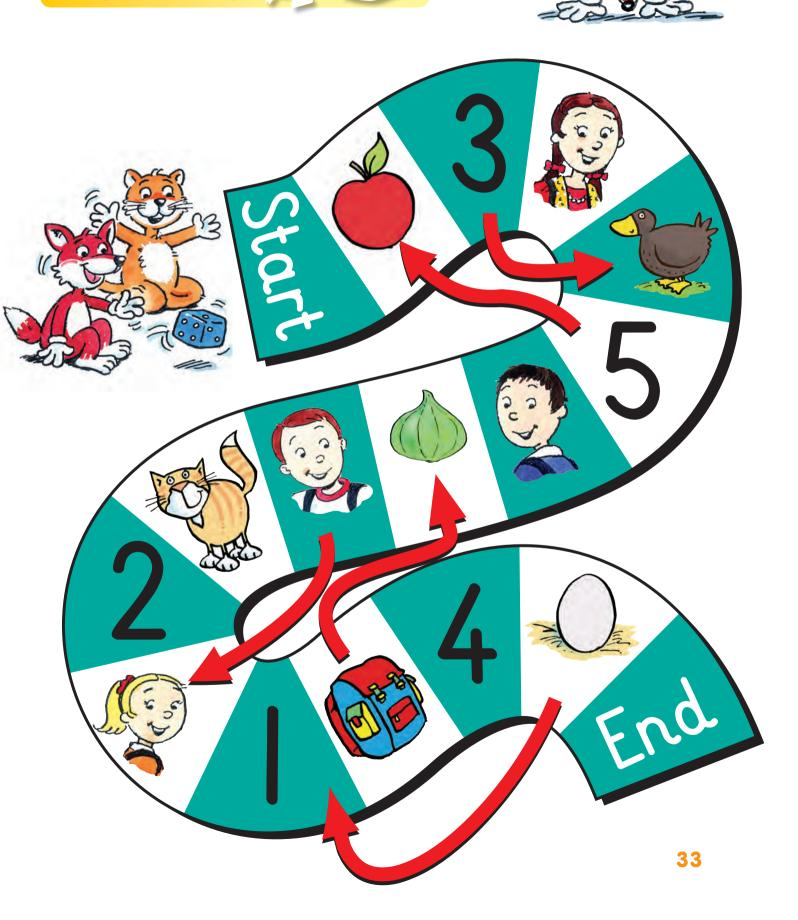
One, two, three, four, five,





11/6

Play and say




# Unit 10 Lesson 1

#### **Look and listen**























# Unit 10 Lesson 2


#### Look and point











## Unit 10 Lesson 3

## Listen and sing



Come, come, come.
Come here and sing a song.

Naza, Azad, Naza, Azad, Come here and sing a song.

Come, come, come.
Come here and sing a song.

Rose, Max, Rose, Max, Come here and sing a song.





#### Unit II Lesson I



#### **Look and listen**


















#### Unit II Lesson 2

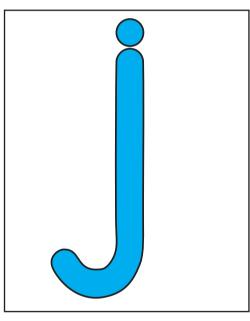


#### Look and point














#### Unit II Lesson 3

#### Play A

Fig, apple,

Fig, apple, fig, apple ... bag.

Fig, apple,

Fig, apple, fig, apple ... fig.






#### Unit 12 Lesson

#### **Look and listen**




















#### Unit 12 Lesson 2


#### **Look and point**











kite lion mouse







a b c d e f g h i j k l m

#### Unit 12 Lesson 3

#### Listen and sing

What's this? It's a kite. What's this? It's a cat.

What's this? It's a bag. What's this? It's a hen.

A kite, a cat, a bag, a hen. What's this? It's a lion... oh no!




#### **Revision 4**




Clap and say































#### Unit 13 Lesson 1

#### **Look and listen**




















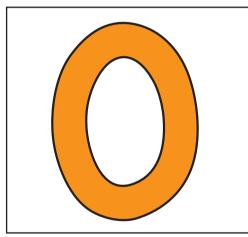


#### Unit 13 Lesson 2

#### Look and point 💮 🍏










#### Play and say



0

#### Unit 13 Lesson 3

#### Listen and sing



Apples and oranges, Nuts and figs. One, two, three, four, five. Look at the apples One, two, three, four, five. Look at the oranges One, two, three, four, five. Look at the nuts One, two, three, four, five. Look at the figs One, two, three, four, five. One, two, three, four, five.

#### Unit 14 Lesson 1



#### Look and listen

















#### Unit 14 Lesson 2




#### Look and point 💮 🧊









#### Unit 14 Lesson 3


#### Listen and sing





Red, yellow, green, blue, One, two, one, two. Red, yellow, green, blue, Thank you, thank you.





#### Unit 15 Lesson 1

#### **Look and listen**























#### Unit 15 Lesson 2

#### Look and point






#### rabbit









tiger

a b d e f g h i j k l m n o p q r s t

#### Unit 15 Lesson 3

#### Listen and sing





#### **Revision 5**

#### Listen and say







#### Unit 16 Lesson 1



#### **Look and listen**













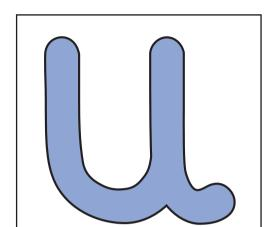




#### Unit 16 Lesson 2




#### Look and point





## umbrella



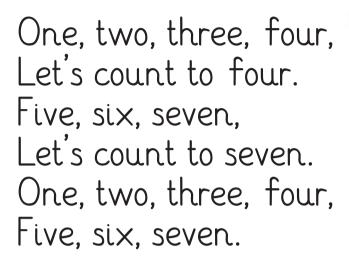


# Play and say 23 45 6 a b c d e f g h i i k l m p 0 p q 555

#### Unit 16 Lesson 3

#### Listen and sing











#### Unit 17 Lesson 1



#### **Look and listen**





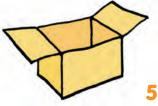













#### Unit 17 Lesson 2




#### Look and point





### window

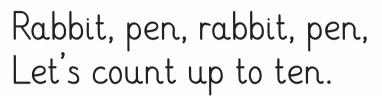






#### Unit 17 Lesson 3

#### Listen and say



One, two, three, four, five, six, seven, eight, nine, ten!




#### Unit 18 Lesson 1


#### **Look and listen**




















#### Unit 18 Lesson 2

Look and point












Play and say





#### Unit 18 Lesson 3



#### Listen and sing

Goodbye, goodbye, Let's sing goodbye.

Goodbye, goodbye.

Azad, Naza, goodbye,

Wave goodbye.

Goodbye, goodbye,

Let's sing goodbye.

Goodbye, goodbye.

Rose, Max, goodbye,

Wave goodbye.

Foxy, goodbye!


Foxy, goodbye!



#### **Revision 6**

# (ES)

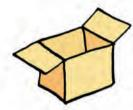
#### **Point and say**












abcdefghi





jklmnopqr





Macmillan Education
Between Towns Road, Oxford OX4 3PP
A division of Macmillan Publishers Limited
Companies and representatives throughout the world

ISBN 978-1-4050-9705-5

Text © Judy West 2006 Design and illustration © Macmillan Publishers Limited 2006

First published 2006

All rights reserved; no part of this publication may be reproduced, stored in a retrieval system, transmitted in any form, or by any means, electronic, mechanical, photocopying, recording, or otherwise, without the prior written permission of the publishers.

Designed by Ken Vail Graphic Design Illustrated by Sue King, David Till and Barbara Vagnozzi Cover design by Andy Magee Cover illustration by David Till

Printed and bound in Egypt

2012 2011 2010 2009 2008 10 9 8 7 6 5 4 3 2